Elecosoft plc



€3.45m acqn of VR/AR visualisation expert

How do the world's best interior designers create their perfect homes? Talent plays a big factor, however they also use top notch visualisation software to quickly & easily modify a property's layout, aesthetics and ambiance.

Enter Active Online GmbH based in Wesel, NW Germany and employing 29 staff. Its "cutting-edge" software allows consumers & homeowners to do exactly this. Swapping out the furniture, curtains & flooring, alongside changing the décor, wall colours, light fittings, fabrics & windows. All at the touch of a button in rich HD/3D graphics. Providing a fully immersive 360-degree view, Virtual & Augmented Reality (see next page), cloud data management and advanced apps to enable an almost limitless range of homeware products to be imported via standard QR codes. The technology is deployed by c.700 organisations (see later) in order to enhance their sales processes and end-user engagement.

Active Online and ESIGN are an ideal fit....

But that's not all. We believe the system has **great potential outside of AO's core** 'soft fabrics, floor coverings and interior design' verticals – especially across the wider BuildTech & merchandising communities. So much so that this morning, **Elecosoft said it had acquired the firm for an initial €3.45m** (or £3.03m) – comprising €2.95m cash and €0.5m of newly issued ELCO stock at 73.55p (total 597k shares).

The equity portion is being split equally between the 2 founder directors, who plan to stay with the enlarged group and be bound by a 36 month lock-up. A further €0.4m (performance related) bonus is also payable to these accomplished individuals, dependent on the attainment of specific targets over the next 3 years. Indicating to us, they recognise the **substantial upside available** – and what we feel is another 'marriage made in heaven', following the Shire Systems (Jul'18) & ICON (Oct'16) deals.

ESIGN Curtains & Blinds Fabrics Active Online Ceramic & Paint Tiles Carpets & Flooring Carpets & Flooring Wallpaper Wallpaper

Source: Company

6th November 2018

Company Data						
EPIC	AIM: ELCO					
Price (last close)	73p					
52 week Hi/Lo	93p/41p					
Mkt cap (post placing)	£60m					
ED valuation / share	115p					
Avg. daily volume	40,000					

Share Price, p



Source: Web Financial

Description

Elecosoft is a BuildTech pioneer, developing on-premise and Cloud/SaaS software for the Architectural, Engineering, Construction and Operator (AECO) and digital marketing industries. Its award winning 6D solutions (>100,000 users) cover project planning, estimating, design/CAD, visualisation, site operations/maintenance and Building Information Management (BIM). BIM acts as the oil providing data/info to the various interconnecting modules.

There are ~201 staff: of which 50 are software engineers, 59 client support and 55 sales/marketing. Visibility is robust with 55% of H1'18 revenues recurring and >90% customer retention rates. Landmark implementations are: The Shard, the BBC Television Centre, Hong Kong International Airport and Berlin's Reichstag Dome. 94% of H1'18 turnover was sold directly, with the rest generated via channel partners.

Paul Hill (Analyst)*
0207 065 2690
paul.hill@equitydevelopment.co.uk

*a shareholder in Elecosoft





... offering 'Best-of-Breed' software solutions

Not only from **cost synergies**, where we understand ELCO can reduce its 3rd party 'image scanning' bills by circa €150k pa, utilising AO's in-house facilities. But more importantly from integrating the business with its own rival interactive visualisation division ESIGN (10% sales, located 270km away in Hanover) – coupled with X-selling the solutions into each other's extensive client lists (see next page).

This joint capability will enable users to rapidly convert digital photos into HD/3D virtual models. Allowing both the general public to see exactly how their own possessions might look inside a new property - and retailers to sell related fixtures, fittings, sofas and all manner of other goods/services from an extensive online brochure. Boosting the latter's revenues and reducing returns in the event, say an appliance doesn't fit.

Novices may soon be able to design like the 'Pros'

Plus, if this digital catalogue is fed with cost, margin & other info, then shops could theoretically alter their prices in real-time to maximise turnover, profits or any other KPI. A **substantial addressable market** that is only now being tapped.

Further out, it may be possible to **incorporate artificial intelligence**, so that even complete novices would have the power at their finger-tips to fashion designs comparable to those mocked up by the professionals.



Initial 3D/ HD rendering of actual room from digital photo

Source: Active Online



Room transformed using interactive software



Source: Active Online

Attractive purchase price & EPS enhancing in year 1

In terms of the numbers, Active Online achieved turnover, EBITDA & PBT of €2.5m (+17% vs LY), €240k & €124k respectively for the y/e December 2017. Meaning that even at the maximum €3.85m, the purchase consideration is equivalent to a modest **1.54x EV/sales multiple** vs 4.8x for sector. 21% of turnover is recurring in nature (re data management) with a further 32% repeatable from digitising material and image editing.

All told, we believe this is an **attractively priced**, **earnings accretive** (in year 1) **and value enhancing deal** – especially for a profitable software expert at the forefront of *Build*Tech visualisation.





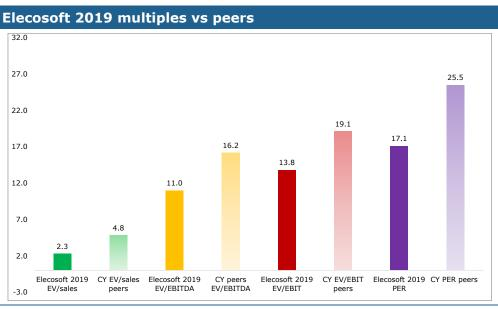
Source: Active Online

Deal financed from internal cash resources

With regards to funding, **the transaction is being financed from existing cash resources**. Albeit **separately** 3,214,285 new shares have been placed at 70p each, raising £2.25m (gross) to help accelerate the integration, and for general technology/corporate development purposes.

Elecosoft plc 6th November 2018

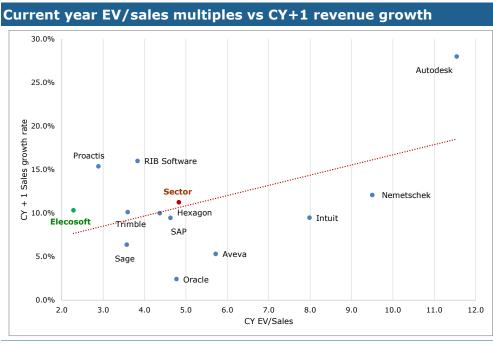
Going forward, our **2019 turnover**, **PBT & EPS estimates have been upgraded to** £27.2m, £4.3m & 4.3p respectively vs £24.9m, £4.0m & 4.1p before. Likewise, **we have nudged up the valuation from 110p to 115p/share**. Or >55% higher than today's 73p, which **we feel offers significant upside** - representing steep discounts vs peers (see below) across all key metrics.



Source: Equity Development – closing prices as at 5th November 2018

Possible sharp upwards re-rating as growth takes-off

Better still, investors might not have long to wait too long either for the price gap to close. Indeed, once the City gets a wind that growth is accelerating, the stock could re-rate sharply (see below).



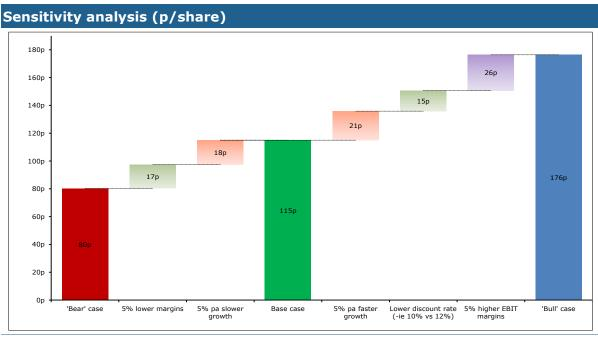
Source: Equity Development, various sites – closing prices as at 5th November 2018



Favourable 'risk vs reward' profile

Fine, but is there anything that could put a spanner in the works? Well, apart from the normal macro risks of a deep/prolonged recession, BREXIT, escalating trade tensions (US vs China/EU), tougher competition, etc – we see little on the horizon for investors to be unduly concerned about.

That said if pushed, there is the lumpiness of license sales to consider. Yet equally, we estimate that recurring revenues (incl SaaS) now contribute >55% of the group - providing robust visibility. From a risk perspective too, there appears to be minimal downside as indicated by our 'Bear' and 'Bull' case scenarios of 80p & 176p respectively (see below).



Source: Equity Development.

Current trading in line with expectations

Elsewhere, this morning's upbeat announcement reported that the business "continues to trade in line with its expectations, and its assessment of outlook & the market remains unchanged."

Executive Chairman, John Ketteley adding: "We look forward very much to working with our new colleagues at Active Online. When we make acquisitions, we look closely at the quality and flair of the management and people involved, at the technology and quality of the software, and at the potential opportunities for collaboration with companies in the Elecosoft Group. Active Online will bring with it an outstanding team of software developers; and AR and VR capabilities together with synergistic opportunities to develop new internet visualisation tools for the interior market worldwide.

The proceeds of the placing will provide the means to accelerate the integration of Active Online and ESIGN and the continued enhancement and development of our software technologies. The Acquisition is expected to be earnings enhancing within its first full financial year."



Elecosoft plc 6th November 2018

Summary financial projections											
Elecosoft (Dec yearend)	2014 Act £'000s	2015 Act £'000s	2016 Act £'000s	2017 Act £'000s	2018 Est £'000s	2019 Est £'000s	2020 Est £'000s	2021 Est £'000s	2022 Est £'000s	2023 Est £'000s	2024 Est £'000s
Software licenses Recurring SaaS & support	4,008 7,351	4,536 7,278	4,955 8,622	5,135 11,018	5,300 12,000	5,671 13,236	6,068 14,957	6,493 16,901	6,947 19,098	7,434 21,581	7,954 24,386
Services Shire & active online	3,813	3,446	4,218	3,843	3,750 1,250	3,863 4,400	3,978 4,972	4,098 5,618	4,221 6,349	4,347 7,174	4,478 8,107
Turnover % growth	15,172 -7.0%	15,260 0.6%	17,795 16.6%	19,996 12.4%	22,300 11.5%	27,170 21.8%	29,975 10.3%	33,110 <i>10.5%</i>	36,615 <i>10.6%</i>	40,536 10.7%	44,925 10.8%
Gross Profit % margin	13,314 87.8%	13,572 88.9%	15,560 87.4%	17,575 87.9%	19,624 88.0%	23,909 88.0%	26,378 88.0%	29,137 88.0%	32,221 88.0%	35,672 88.0%	39,534 88.0%
Adj. EBITDA (post SBPs) % Marqin	1,465 9.7%	1,795 11.8%	2,753 15.5%	3,643 18.2%	4,735 21.2%	5,645 20.8%	6,685 22.3%	7,966 24.1%	9,532 26.0%	11,040 27.2%	12,777 28.4%
Adj. EBIT (post SBPs) % Margin	1,266 8.3%	1,506 9.9%	2,207 12.4%	2,773 13.9%	3,659 16.4%	4,499 16.6%	5,264 17.6%	6,228 18.8%	7,345 20.1%	8,638 21.3%	10,135 22.6%
Adj. Profit before Tax	1,046	1,386	2,117	2,666	3,459	4,299	5,214	6,228	7,345	8,638	10,135
Adjusted EPS (p) EPS growth rate	1.3	1.5 20.1%	2.4 58.2%	2.9 20.2%	3.6 26.6%	4.3 17.6%	5.1 18.6%	6.0 18.3%	7.0 16.8%	8.1 16.4%	9.5 16.2%
Dividend (p) Yield	0.0	0.0	0.4 0.5%	0.6 0.8%	0.8 1.2%	1.1 1.5%	1.3 1.7%	1.5 2.0%	1.7 2.4%	2.0 2.8%	2.4 3.2%
% recurring revenues Adjusted cash conversion				55.1% 102.2%	56.9% 94.8%	57.6% 87.4%	59.0% 93.2%	60.4% 96.9%	61.7% 99.8%	63.0% 101.3%	64.2% 101.3%
Valuation benchmarks											
P/E ratio EV/Sales	58.1 4.1	48.4 4.1	30.6 3.5	25.5 3.1	20.1 2.8	17.1 2.3	14.4 2.1	12.2 1.9	10.4 1.7	9.0 1.5	7.7 1.4
EV/EBITDA	42.3	4.1 34.6	22.5	17.0	2.6 13.1	2.3 11.0	9.3	7.8	6.5	5.6	4.9
EV / EBITA	49.0	41.2	28.1	22.4	17.0	13.8	11.8	10.0	8.4	7.2	6.1
Adjusted tax rate	-20.0%	-19.5%	-16.1%	-17.9%	-17.5%	-18.0%	-19.0%	-19.0%	-19.0%	-19.0%	-19.0%
EBITDA drop through rates			37.8%	40.4%	47.4%	18.7%	37.1%	40.9%	44.7%	38.5%	39.6%
Divdend cover		2.41	6.0	4.8	4.3	4.0	4.0	4.0	4.0	4.0	4.0
PEG ratio		2.41	0.53	1.26	0.76	0.97	0.78	0.67	0.62	0.55	0.48
Net cash/(debt)	-2,035	-803	-1,304	1,031	-2,300	-345	2,343	5,814	10,264	15,624	21,916
Sharecount (Ks)	66,611	73,971	74,433	76,309	78,644	82,638	83,464	84,299	85,142	85,993	86,853
Shareprice (p)	73.0										

Source: Company historic data, Equity Development estimates



Key risks

- Substantial slowdown in global GDP which could impact the worldwide property, construction and infrastructure markets.
- Anticipated growth/profitability may take longer than envisaged, cost more or not be fully realised.
- Larger license deals can lead to lumpy revenues, albeit this is being equally balanced by recurring revenues from SaaS, support & maintenance contracts (55% H1'18).
- Foreign exchange. However, this is primarily a translation risk with ~66% of Elecosoft's turnover being generated outside the UK.
- Regulatory and tax changes.
- Competition may intensify due to new/existing players. Albeit this goes with the territory in the smallcap arena.
- Being relatively small, Elecosoft could get squeezed by larger rivals, partners and customers.
- Generic risks of retention/recruitment of key staff, etc.
- Potential (yet small) impact from implementing the new "IFRS15 sales recognition" accounting standard from 1st Jan'18.
- As with many small cap AIM stocks, daily trading volumes can occasionally decline, particularly during seasonally quieter periods and/or between newsflow.



Head of Corporate

Gilbert Ellacombe

Direct: 0207 065 2698 Tel: 0207 065 2690 gilbert@equitydevelopment.co.uk

Investor Access

Hannah Crowe

Direct: 0207 065 2692 Tel: 0207 065 2690 hannah@equitydevelopment.co.uk

Chris Munden

Direct: 0207 065 2693 Tel: 0207 065 2690 chris.munden@equitydevelopment.co.uk

Equity Development Limited is regulated by the Financial Conduct Authority

Equity Development Limited ('ED') is retained to act as financial adviser for various clients, some or all of whom may now or in the future have an interest in the contents of this document and/or in the Company. In the preparation of this report ED has taken professional efforts to ensure that the facts stated herein are clear, fair and not misleading, but make no guarantee as to the accuracy or completeness of the information or opinions contained herein.

This document has not been approved for the purposes of Section 21(2) of the Financial Services & Markets Act 2000 of the United Kingdom ('FSMA'). Any person who is not a relevant person under this section should not act or rely on this document or any of its contents. Research on its client companies produced and distributed by ED is normally commissioned and paid for by those companies themselves ('issuer financed research') and as such is not deemed to be independent, as defined by the FCA, but is 'objective' in that the authors are stating their own opinions. This document is prepared for clients under UK law. In the UK, companies quoted on AIM are subject to lighter due diligence than shares quoted on the main market and are therefore more likely to carry a higher degree of risk than main market companies.

This report is being provided to relevant persons by ED to provide background information about Elecosoft plc. This document does not constitute, nor form part of, and should not be construed as, any offer for sale or purchase of (or solicitation of, or invitation to make any offer to buy or sell) any Securities (which may rise and fall in value). Nor shall it, or any part of it, form the basis of, or be relied on in connection with, any contract or commitment whatsoever. Self-certification by investors can be completed free of charge at www.fisma.org

ED may in the future provide, or may have in the past provided, investment banking services to the Company. ED, its Directors or persons connected may have in the future, or have had in the past, a material investment in the Company. Paul Hill, the author of this note, is a shareholder in Elecosoft and was so prior to ED's appointment.

More information is available on our website www.equitydevelopment.co.uk

Equity Development, 15 Eldon Street, London, EC2M 7LD. Contact: info@equitydevelopment.co.uk 0207 065 2690