Elecosoft plc



A 'match made in heaven'

5 July, 2018

M&A is a bit like 'panning for gold'. Most prospectors lose money, but the successful ones do the homework, know where to look and crucially understand their markets inside out. Similarly, we think Elecosoft - following its 'transformational' £2.4m acquisition of BIM (Building Information Modelling) SaaS provider, ICON back in October 2016 - has done it again.

Announcing this morning that it has purchased Shire Systems Limited, a leading UK computerised maintenance management software (CMMS) developer based in Southampton, for £5.1m on a cash/debt free basis. Corresponding to modest 2018 EV/sales, EV/EBIT and PE multiples of circa 2.5x, 6.5x and 8.0x respectively - compared to the sector on 3-5x, 15-25x and 20-30x (see overleaf).

Modest price plus substantial upside synergies

So why are we excited? Well, **the transaction is important on several fronts**. Not least because it materially enhances Elecosoft's capabilities in CMMS, used for say preventative maintenance plans of plant & equipment and facilities management (FM) – shown below under 'operate'.

Analysis Detailed Design Conceptual Design Renovation Operation & Maintenance Operation & Maintenance

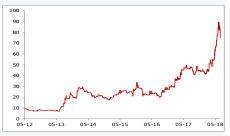
Source: Internet

What's more, coupled with ICON's cutting-edge BIM solution and the firm's other leading applications (eg PowerProject, BidCon, e-sign, etc), we reckon that there are not only considerable up/X-selling opportunities (Shire has >800 active customers serving numerous industries), but also that strategically Shire will greatly expand the group's post construction expertise.

In turn, offering clients substantial synergies, especially as BIM becomes more ingrained within the FM world.

Company Data EPIC AIM: ELCO Price (last close) 75p 52 week Hi/Lo 91p/41p Market cap £58m ED valuation 90p/share Avg. daily volume 70k

Share Price, p



Source: Web Financial

Description

Elecosoft is a **developer of on-premise and**Cloud/SaaS software for the Architectural,
Engineering, Construction and Operator
(AECO) and digital marketing industries. Its
award winning 6D solutions (>100,000 users)
cover project planning, estimating,
design/CAD, visualisation, site operations and
Building Information Management (BIM). BIM
acts as the essential lubricant to oil all the
connecting parts.

There are 201 staff: 50 are software engineers, 59 are in client support and 55 sales/marketing. **Visibility is robust** with **49% of 2017 revenues recurring maintenance,** ~10% SaaS and 90%+ customer retention rates. Landmark implementations are: The Shard, the BBC Television Centre, Hong Kong International Airport and Berlin's Reichstag Dome.

Next News: H1'18 pre-close update in July

Paul Hill (Analyst)*

0207 065 2690
paul.hill@equitydevelopment.co.uk

Hannah Crowe

0207 065 2692 hannah@equitydevelopment.co.uk

*a shareholder in Elecosoft

Elecosoft plc 5 July, 2018

Here for instance, landlords will be able to manage their property portfolios (Re IoTs) far more efficiently and cheaply by leveraging Elecosoft's end-to-end software suite and extensive BIM datasets, captured during the original design/construction phase.

Raising forecasts and valuation to 90p/share

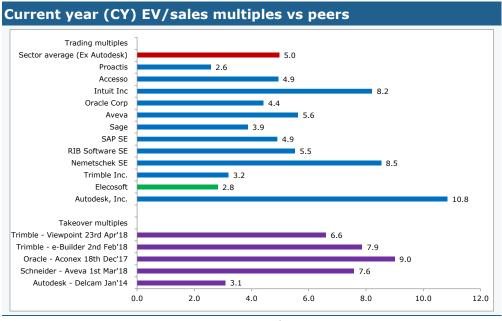
In terms of the numbers, Shire delivered normalised PBT of £0.7m in 2017 on turnover of £1.9m – and YTD is tracking at a slightly higher run-rate of £0.4m and £1.0m for Jan-May'18. Consequently, given this and the newly increased debt facility (from £2m to an £8m 5 year term loan) with Barclays Bank, the Board believes the acquisition "will be earnings enhancing in H2'18''.

As such, we have upgraded our PBT estimates for this year and next to £3.4m (£3.3m before) and £4.0m (£3.8m) – along with lifting the valuation from 85p to 90p/share.

Executive Chairman John Ketteley adding: "The acquisition of Shire Systems represents another significant milestone in the development of Elecosoft as a leading provider of coordinated BIM-led software systems for the construction industry. The addition of Shire Systems computerised maintenance management software to Elecosoft's existing software portfolio will enable Elecosoft to provide construction companies and property investors with a CMMS solution."

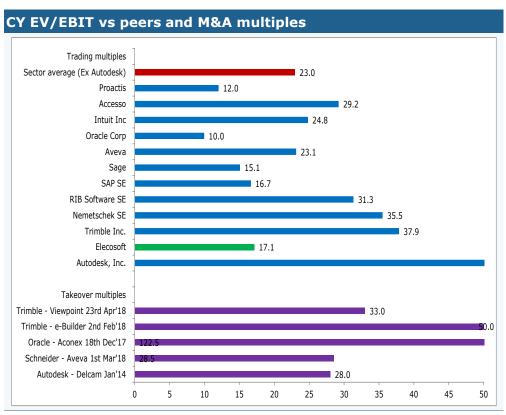
Strategically, Shire appears to be a perfect fit

In our view, today's acquisition could ultimately generate synergies many multiples higher than the £5.1m price tag. Plus, we understand Shire has an impressive management team, which should assist the integration process, and longer term help shape the future direction of the business as a whole.

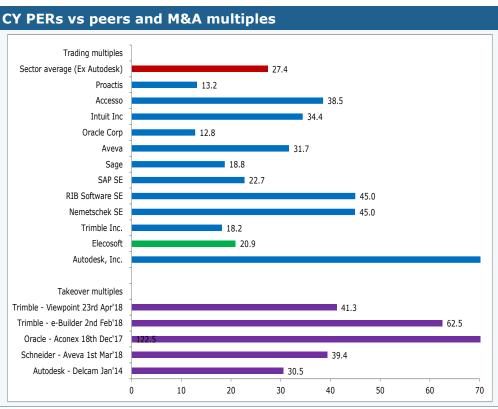


Source: Equity Development, various sites – closing prices as at 4th July 2018





Source: Equity Development, various sites - closing prices as at 4th July 2018



Source: Equity Development, various sites – closing prices as at 4th July 2018

Elecosoft plc 5 July, 2018

Elecosoft (Dec yearend)	2014 Act £'000s	2015 Act £'000s	2016 Act £'000s	2017 Act £'000s	2018 Est £'000s	2019 Est £'000s	2020 Est £'000s	2021 Est £'000s	2022 Est £'000s	2023 Est £'000s	2024 Es £'000s
Software licenses (Incl SaaS)	4,008	4,536	4,955	5,775	6,079	6,626	7,422	8,312	9,310	10,427	11,678
Support and maintenance	7,351	7,278	8,622	9,856	10,375	11,309	12,666	14,186	15,889	17,795	19,931
Services	3,813	3,446	4,218	4,365	4,595	4,837	5,092	5,360	5,643	5,940	6,253
Shire - maintenance/FM software	e				950	2,090	2,341	2,622	2,936	3,289	3,683
Turnover	15,172	15,260	17,795	19,996	22,000	24,863	27,521	30,481	33,778	37,451	41,545
% growth	-7.0%	0.6%	16.6%	12.4%	10.0%	13.0%	10.7%	10.8%	10.8%	10.9%	10.9%
Gross Profit	13,314	13,572	15,560	17,575	19,236	21,740	24,064	26,652	29,535	32,747	36,327
% margin	87.8%	88.9%	87.4%	87.9%	87.4%	87.4%	87.4%	87.4%	87.4%	87.4%	87.4%
Adj. EBITDA (post SBPs)	1,465	1,795	2,753	3,643	4,567	5,392	6,243	7,220	8,338	9,620	11,087
% Margin	9.7%	11.8%	15.5%	18.2%	20.8%	21.7%	22.7%	23.7%	24.7%	25.7%	26.7%
Adj. EBIT (post SBPs)	1,266	1,506	2,207	2,773	3,610	4,310	5,046	5,893	6,869	7,990	9,279
% Margin	8.3%	9.9%	12.4%	13.9%	16.4%	17.3%	18.3%	19.3%	20.3%	21.3%	22.3%
Adj. Profit before Tax	1,046	1,386	2,117	2,666	3,400	4,000	4,786	5,683	6,709	7,990	9,279
Adjusted EPS (p) EPS growth rate	1.3	1.5 20.1%	2.4 58.2%	2.9 20.2%	3.6 25.0%	4.2 16.3%	4.9 17.6%	5.8 18.2%	6.8 17.5%	8.1 18.5%	9.3 15.6%
Dividend (p)	0.0	0.0	0.4	0.6	0.9	1.0	1.2	1.4	1.7	2.0	2.3
Yield	0.0	0.0	0.5%	0.8%	1.2%	1.4%	1.6%	1.9%	2.3%	2.7%	3.1%
Recurring maintenance % sales	48.5%	47.7%	48.5%	49.3%	47.2%	45.5%	46.0%	46.5%	47.0%	47.5%	48.0%
Adjusted cash conversion		55.0%	69.8%	102.2%	85.0%	83.1%	84.3%	85.5%	86.4%	87.3%	88.1%
Valuation benchmarks											
P/E ratio	<i>59.7</i>	49.7	31.4	26.2	20.9	18.0	15.3	12.9	11.0	9.3	8.0
EV/Sales	4.1	4.1	3.5	3.1	2.8	2.5	2.2	2.0	1.8	1.7	1.5
EV/EBITDA	42.2	34.5	22.5	17.0	13.6	11.5	9.9	8.6	7.4	6.4	5.6
EV / EBITA	48.9	41.1	28.0	22.3	17.1	14.4	12.3	10.5	9.0	7.7	6.7
Adjusted tax rate	-20.0%	-19.5%	-16.1%	-17.9%	-17.5%	-18.0%	-19.0%	-19.0%	-19.0%	-19.0%	-19.0%
EBITDA drop through rates			37.8%	40.4%	46.1%	28.8%	32.0%	33.0%	33.9%	34.9%	35.8%
Divdend cover			6.0	4.8	4.0	4.0	4.0	4.0	4.0	4.0	4.0
PEG ratio		2.47	0.54	1.30	0.84	1.10	0.87	0.71	0.63	0.50	0.52
Net cash/(debt)	-2,035	-803	-1,304	1,031	-2,800	-1,132	919	3,445	6,516	10,281	14,736
Sharecount (Ks)	66,611	73,971	74,433	76,309	78,244	78,635	79,029	79,424	79,821	80,220	80,621
Shareprice (p)	75.0										

Source: Company historic data, Equity Development estimates



Key risks

- Substantial slowdown in global GDP which could impact the worldwide property, construction and infrastructure markets.
- Anticipated growth/profitability may take longer than envisaged, cost more or not be fully realised.
- Larger license deals can lead to lumpy revenues, albeit this is being equally balanced by recurring revenues from support/maintenance (49% 2017) and another ~10% from SaaS contracts.
- Foreign exchange. However, this is primarily a translation risk with >66% of Elecosoft's turnover being generated outside the UK.
- Regulatory and tax changes.
- Competition may intensify due to new/existing players.
- Being relatively small, Elecosoft could get squeezed by larger rivals, partners and customers.
- Generic risks of retention/recruitment of key staff, etc.
- Potential (yet small) impact from implementing the new "FRS15 sales recognition" accounting standard from 1st Jan'18.
- As with many smallcap AIM stocks, daily trading volumes can occasionally decline, particularly during seasonally quieter periods and/or between newsflow.



Head of Corporate

Gilbert Ellacombe

Direct: 0207 065 2698 Tel: 0207 065 2690 gilbert@equitydevelopment.co.uk

Investor Access

Hannah Crowe

Direct: 0207 065 2692 Tel: 0207 065 2690 hannah@equitydevelopment.co.uk

Felix Grant-Rennick

Direct: 0207 065 2693 Tel: 0207 065 2690 felix@equitydevelopment.co.uk

Equity Development is regulated by the Financial Conduct Authority

Equity Development Limited ('ED') is retained to act as financial adviser for various clients, some or all of whom may now or in the future have an interest in the contents of this document and/or in the Company. In the preparation of this report ED has taken professional efforts to ensure that the facts stated herein are clear, fair and not misleading, but make no guarantee as to the accuracy or completeness of the information or opinions contained herein.

This document has not been approved for the purposes of Section 21(2) of the Financial Services & Markets Act 2000 of the United Kingdom ('FSMA'). Any person who is not a relevant person under this section should not act or rely on this document or any of its contents. Research on its client companies produced and distributed by ED is normally commissioned and paid for by those companies themselves ('issuer financed research') and as such is not deemed to be independent, as defined by the FCA, but is 'objective' in that the authors are stating their own opinions. This document is prepared for clients under UK law. In the UK, companies quoted on AIM are subject to lighter due diligence than shares quoted on the main market and are therefore more likely to carry a higher degree of risk than main market companies.

This report is being provided to relevant persons by ED to provide background information about Elecosoft plc. This document does not constitute, nor form part of, and should not be construed as, any offer for sale or purchase of (or solicitation of, or invitation to make any offer to buy or sell) any Securities (which may rise and fall in value). Nor shall it, or any part of it, form the basis of, or be relied on in connection with, any contract or commitment whatsoever. Self-certification by investors can be completed free of charge at www.fisma.org

ED may in the future provide, or may have in the past provided, investment banking services to the Company. ED, its Directors or persons connected may have in the future, or have had in the past, a material investment in the Company. Paul Hill, the author of this note, is a shareholder in Elecosoft and was so prior to ED's appointment.

More information is available on our website www.equitydevelopment.co.uk

Equity Development, 15 Eldon Street, London, EC2M 7LD. Contact: info@equitydevelopment.co.uk 0207 065 2690